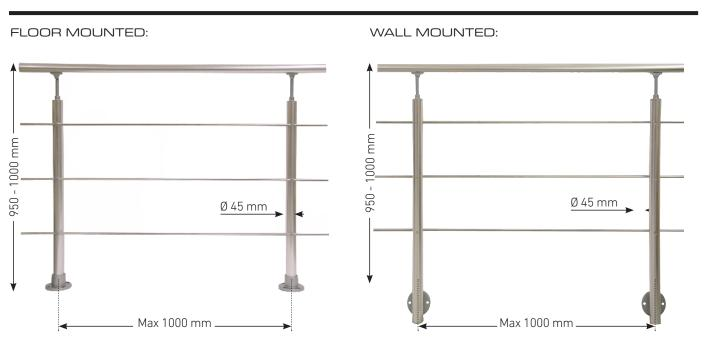



DIMENSIONS:





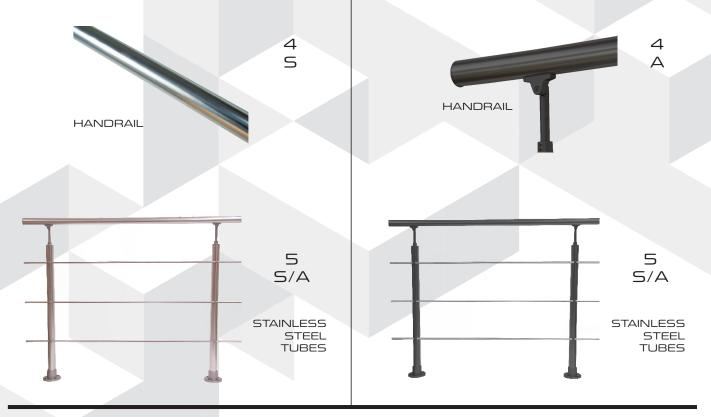
STEPS TO BUILD YOUR BANISTER SYSTEM



DOLLE PRO 3SILVER

DOLLE PRO 3 ANTHRACITE

2+3 FIND YOUR HANDRAIL AND FILLING:



4 CHOOSE YOUR ACCESSORIES:



LIST OF ITEMS

SILVER

ANTHRACITE







por-mounted post, anthracite







luminium handrail Ø40, 2000 mm, silver



ıminium handrail Ø40, 2000 mm, anthracite



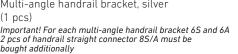
Illing tubes x3, Ø10, 2000 mm, stainless steel (incl. plastic connectors end caps)



ling tubes x3, Ø10, 2000 mm, stainless steel incl. plastic connectors end caps)



Multi-angle handrail bracket, silver



Multi-angle handrail bracket, anthracite



Endcap/ wall connection for aluminium handrail,



Handrail straight connector



Bracket for wall handrail, silver



Multi-angle filling tubes bracket x 3, stainless steel







Important! For each multi-angle handrail bracket 6S and 6A 2 pcs of handrail straight connector 8S/A must be



Endcap/ wall connection for aluminium handrail, nthracite, (1 pcs)



Handrail straight connector



Bracket for wall handrail, anthracite



ulti-angle filling tubes bracket x 3, stainless steel



www.dolle.com.pl/balustrady





Dolle sp. z o.o. ul. Sosnowa 23, 44-240 Żory Tel. 32 475 11 86 Fax 32 469 85 20 e-mail: biuro@dolle.com www.dolle.com.pl

PRO 3 SILVER AND ANTHRACITE

